

Huawei CloudEngine S5732-H Series Multi-GE Switches Brochure

CloudEngine S5732-H series switches are brand-new full-10GE(Multi-GE capable) access switches that provide 24-port and 48-port models, and provide four 25GE and two 100GE uplink ports and one extended slot.

Product Overview

CloudEngine S5732-H series Switches are brand-new full-10GE(Multi-GE capable) switches developed by Huawei for the Wi-Fi 6 era. The CloudEngine S5732-H builds on Huawei's unified Versatile Routing Platform (VRP) and boasts various IDN features. For example, the integrated wireless AC capabilities can manage up to 1,024 wireless APs; the free mobility feature ensures consistent user experience; the VXLAN functionality implements network virtualization; and built-in security probes support abnormal traffic detection, threat analysis even in encrypted traffic, and network-wide threat deception. With these merits, the CloudEngine S5732-H can function as core switches for small-sized campus networks and branches of medium- and large-sized campus networks, and also work as access switches for Metropolitan Area Network. CloudEngine S5732-H can provide a maximum of 48 10GE Multi-GE ports, which is a good choice for WLAN APs to connect to a switch in the high-quality campus networks.

Models and Appearances

The following models are available in the CloudEngine S5732-H series.

Models and Appearances Description 24 x 100M/1000M/2.5G/5G/10G Base-T Ethernet ports, 4 x 1/10/25GE SFP28 + 2 x 40/100GE QSFP28 ports One extended slot PoE++(60W) CloudEngine S5732-H24UM2CC 1+1 power backup (02353SJY-015/02353SJY-016/02353SJY-019) Forwarding performance: 490 Mpps Switching capacity*: 1.48 Tbps/2.4 Tbps Note: You can purchase right-to-use (RTU) licenses to upgrade the port rate (every 12 ports per RTU license) from GE to 2.5EG, 5GE, or 10GE. uplink ports support model 1(4 x 1/10/25GE SFP28 +2 x 40G QSFP) or model 2(2 x 40/100GE QSFP28) uplink ports 2 x 40/100GE QSFP28 support 40G split into 4 x 10G, or 100G split into 4 x 25G 24 x 100M/1000M/2.5G/5G/10G Base-T Ethernet ports, 4 x 10/25GE SFP28 + 2 x 40/100GE QSFP28 ports One extended slot

Models and Appearances	Description
CloudEngine S5732-H24UM2CC (02353SJY-020/02353SJY-021/02353SJY- 024)	 PoE++(90W) 1+1 power backup Forwarding performance: 490 Mpps Switching capacity*: 1.48 Tbps/2.4 Tbps Note: You can purchase right-to-use (RTU) licenses to upgrade the port rate (every 12 ports per RTU license) from GE to 2.5EG, 5GE, or 10GE.
CloudEngine S5732-H48UM2CC (02353SJT-015/02353SJT-016/02353SJT-018/02353SJT-019)	 48 x 100M/1000M/2.5G/5G/10G Base-T Ethernet ports, 4 x 1/10/25GE SFP28 + 2 x 40/100GE QSFP28 ports One extended slot PoE++(60W) 1+1 power backup Forwarding performance: 490 Mpps Switching capacity*: 1.96 Tbps/2.4 Tbps Note: You can purchase right-to-use (RTU) licenses to upgrade the port rate (every 12 ports per RTU license) from GE to 2.5EG, 5GE, or 10GE. uplink ports support model 1(4 x 1/10/25GE SFP28 +2 x 40G QSFP) or model 2(2 x 40/100GE QSFP28) uplink ports 2 x 40/100GE QSFP28 support 40G split into 4 x 10G, or 100G split into 4 x 25G
CloudEngine S5732-H48UM2CC (02353SJT-020/02353SJT-021/02353SJT-023/02353SJT-024)	 48 x 100M/1000M/2.5G/5G/10G Base-T Ethernet ports, 4 x 10/25GE SFP28 + 2 x 40/100GE QSFP28 ports One extended slot PoE++(90W) 1+1 power backup Forwarding performance: 490 Mpps Switching capacity*: 1.96 Tbps/2.4 Tbps Note: You can purchase right-to-use (RTU) licenses to upgrade the port rate (every 12 ports per RTU license) from GE to 2.5GE, 5GE, or 10GE.

*Note: The value before the slash (/) refers to the device's switching capability, while the value after the slash (/) means the system's switching capability.

Features and Highlights

High-density Multi-GE Access Interface

- The uplink bandwidth of WLAN APs has been increased from 2.5 Gbit/s in 802.11ac to 5 Gbit/s or 10 Gbit/s. Traditional gigabit access or Multi-gigabit bundled access cannot meet the uplink bandwidth requirements of APs. With the launch of the CloudEngine S5732-H series 10GE(Multi-GE capable) switches, the ports support 100M/1/2.5/5/10G auto-sensing, meeting the bandwidth requirements of high-speed wireless APs in the Wi-Fi 6 era. In addition, Multi-GE ports support 60 W PoE++, which provides high-power power for powered devices (PDs) such as APs and IP cameras.
- The S5732-H series switches provide industry-leading Multi-GE port density, switching capacity, and packet forwarding rate. A single switch supports a maximum of 48 100M/1/2.5/5/10G Base-T auto-sensing ports and 1G/10G/25G/40G/100G optical uplink ports, provides one extended slot to support 8*10GE or 8*25GE subcards, meets various device interconnection requirements and can be seamlessly integrated into the existing network.

Enabling Networks to Be More Agile for Services

- CloudEngine S5732-H has a built-in high-speed and flexible processor chip. The chip's flexible packet processing and traffic control capabilities can meet current and future service requirements, helping build a highly scalable network.
- In addition to capabilities of traditional switches, the CloudEngine S5732-H provides open interfaces and supports userdefined forwarding behavior. Enterprises can use the open interfaces to develop new protocols and functions independently or jointly with equipment vendors to build campus networks meeting their own needs.
- CloudEngine S5732-H series switches, on which enterprises can define their own forwarding models, forwarding behavior, and lookup algorithms. Microcode programmability makes it possible to provide new services within six months, without the need of replacing the hardware. In contrast, traditional ASIC chips use a fixed forwarding architecture and follow a fixed forwarding process. For this reason, new services cannot be provisioned until new hardware is developed to support the services one to three years later.

Delivering Abundant Services More Agilely

- This CloudEngine S5732-H provides the integrated WLAN AC(Native AC) function that can manage 1,024 APs, reducing the costs of purchasing additional WLAN AC hardware and breaking the forwarding performance bottleneck of an external WLAN AC. With this switch series, customers can stay ahead in the high-speed wireless era.
- With the unified user management function, the CloudEngine S5732-H authenticates both wired and wireless users, ensuring a consistent user experience no matter whether they are connected to the network through wired or wireless access devices. The unified user management function supports various authentication methods, including 802.1x, MAC address, and Portal authentication, and is capable of managing users based on user groups, domains, and time ranges. These functions visualize user and service management and boost the transformation from device-centric management to user experience-centric management.
- The CloudEngine S5732-H provides excellent quality of service(QoS) capabilities and supports queue scheduling and congestion control algorithms. Additionally, it adopts innovative priority queuing and multi-level scheduling mechanisms to implement fine-grained scheduling of data flows, meeting service quality requirements of different user terminals and services.

Note: The CloudEngine S5732-H can manage 16 APs by default . You can purchase licenses for more AP management on demand.

Providing Fine Granular Network Management More Agilely

- The CloudEngine S5732-H uses the Packet Conservation Algorithm for Internet(iPCA) technology that changes the traditional method of using simulated traffic for fault location. iPCA technology can monitor network quality for any service flow anywhere and anytime, without extra costs. It can detect temporary service interruptions in a very short time and can identify faulty ports accurately. This cutting-edge fault detection technology turns "extensive management" to "fine granular management."
- The CloudEngine S5732-H supports Two-Way Active Measurement Protocol(TWAMP) to accurately check any IP link and obtain the entire network's IP performance. This protocol eliminates the need of using a dedicated probe or a proprietary protocol.
- The CloudEngine S5732-H supports SVF and functions as a parent switch. With this virtualization technology, a physical network with the "Small-sized core/aggregation switches + Access switches + APs" structure can be virtualized into a "super switch", greatly simplifying network management.
- With the Easy Deploy function, the CloudEngine S5732-H manages access switches in a similar way an AC manages APs. In deployment, access switches and APs can go online with zero-touch configuration. In the Easy Deploy solution, the Commander collects topology information about the connected clients and stores the clients' startup information based on the topology. Clients can be replaced with zero-touch configuration. The Commander can deliver configurations and scripts to clients in batches and query the delivery results. In addition, the Commander can collect and display information about power consumption on the entire network.

Comprehensive VPN Technologies

- The CloudEngine S5732-H supports the MPLS function, and can be used as access devices of high-quality enterprise leased line.
- The CloudEngine S5732-H allows users in different VPNs to connect to the same switch and isolates users through multiinstance routing. Users in multiple VPNs connect to a provider edge (PE) device through the same physical port on the switch, which reduces the cost on VPN network deployment.

Flexible Ethernet Networking

- In addition to traditional Spanning Tree Protocol (STP), Rapid Spanning Tree Protocol (RSTP), and Multiple Spanning Tree Protocol (MSTP), the CloudEngine S5732-H supports Huawei-developed Smart Ethernet Protection (SEP) technology and the latest Ethernet Ring Protection Switching (ERPS) standard. SEP is a ring protection protocol specific to the Ethernet link layer, and applies to various ring network topologies, such as open ring topology, closed ring topology, and cascading ring topology. This protocol is reliable, easy to maintain, and implements fast protection switching within 50 ms. ERPS is defined in ITU-T G.8032. It implements millisecond-level protection switching based on traditional Ethernet MAC and bridging functions.
- The CloudEngine S5732-H supports Smart Link and Virtual Router Redundancy Protocol (VRRP), which implement backup of uplinks. One CloudEngine S5732-H switch can connect to multiple aggregation switches through multiple links, significantly improving reliability of access devices.

Various Security Control Methods

- The CloudEngine S5732-H supports 802.1x authentication, MAC address authentication, Portal authentication, and hybrid authentication, and can dynamically delivery user policies such as VLANs, QoS policies, and access control lists (ACL). It also supports user management based on user groups.
- The CloudEngine S5732-H provides a series of mechanisms to defend against DoS and user-targeted attacks. DoS attacks are targeted at switches and include SYN flood, Land, Smurf, and ICMP flood attacks. User-targeted attacks include bogus DHCP server attacks, IP/MAC address spoofing, DHCP request flood, and change of the DHCP CHADDR value.
- The CloudEngine S5732-H sets up and maintains a DHCP snooping binding table, and discards the packets that do not match the table entries. You can specify DHCP snooping trusted and untrusted ports to ensure that users connect only to the authorized DHCP server.
- The CloudEngine S5732-H supports strict ARP learning, which prevents ARP spoofing attackers from exhausting ARP entries.
- The CloudEngine S5732-H supports Media Access Control Security (MACsec), it provides identity authentication, data encryption, integrity check, and replay protection to protect Ethernet frames and prevent attack packets.

Note:

CloudEngine S5732-H(02353SJT-020/02353SJT-021/02353SJT-023/02353SJT-024/02353SJY-020/02353SJY-021/02353SJY-024) supports Media Access Control Security (MACsec) with downlink ports (24 or $48 \times 100M/1G/2.5G/5G/10G$), and subcards (8*10GE SFP+ subcard, 8*25GE SFP28 subcard, 2*40GE QSFP+, 2*100GE QSFP28 subcard).

CloudEngine S5732-H(02353SJT-015/02353SJT-016/02353SJT-018/02353SJT-019/02353SJY-015/02353SJY-016/02353SJY-019) supports Media Access Control Security (MACsec) with uplink ports ($4 \times 1/10/25GE$ SFP28 + $2 \times 40/100GE$ QSFP28 ports)

Mature IPv6 Features

• The CloudEngine S5732-H is developed based on the mature, stable VRP and supports IPv4/IPv6 dual stacks, IPv6 routing protocols (RIPng, OSPFv3, BGP4+, and IS-IS for IPv6). With these IPv6 features, the CloudEngine S5732-H can be deployed on a pure IPv4 network, a pure IPv6 network, or a shared IPv4/IPv6 network, helping achieve IPv4-to-IPv6 transition.

Intelligent Stack (iStack)

• The CloudEngine S5732-H supports the iStack function that combines multiple switches into a logical switch. Member switches in a stack implement redundancy backup to improve device reliability and use inter-device link aggregation to improve link reliability. iStack provides high network scalability. You can increase a stack's ports, bandwidth, and processing capacity by simply adding member switches. iStack also simplifies device configuration and management. After a stack is set up, up to nine physical switches can be virtualized into one logical device. You can log in to any member switch in the stack to manage all the member switches in the stack.

Note: When uplink 25GE ports work in stack mode, they can be used only with 25GE high-speed cables, 25GE optical modules and patch cords, or SFP28 AOC cable. They do not support 10GE stack cables (including high-speed cable, dedicated stack cable, optical modules and patch cords or AOC cable).

VXLAN Features

• VXLAN is used to construct a Unified Virtual Fabric(UVF). As such, multiple service networks or tenant networks can be deployed on the same physical network, and service and tenant networks are isolated from each other. This capability truly achieves 'one network for multiple purposes'. The resulting benefits include enabling data transmission of different services or customers, reducing the network construction costs, and improving network resource utilization.

• The CloudEngine S5732-H series switches are VXLAN-capable and allow centralized and distributed VXLAN gateway deployment modes. These switches also support the BGP EVPN protocol for dynamically establishing VXLAN tunnels and can be configured using NETCONF/YANG.

Intelligent O&M

- The CloudEngine S5732-H provides telemetry technology to collect device data in real time and send the data to Huawei campus network analyzer CampusInsight. The CampusInsight analyzes network data based on the intelligent fault identification algorithm, accurately displays the real-time network status, effectively demarcates and locates faults in a timely manner, and identifies network problems that affect user experience, accurately guaranteeing user experience.
- The CloudEngine S5732-H supports a variety of intelligent O&M features for audio and video services, including the enhanced Media Delivery Index (eMDI). With this eDMI function, the switch can function as a monitored node to periodically conduct statistics and report audio and video service indicators to the CampusInsight platform. In this way, the CampusInsight platform can quickly demarcate audio and video service quality faults based on the results of multiple monitored nodes.

PoE Function

- **Perpetual PoE**: When a PoE switch is warm rebooting (Don't turn PSE switch power off), for example, reboot upon the software upgrade, the power supply to PDs is not interrupted. This capability ensures that PDs are not powered off during the switch warm reboot.
- Fast PoE: PoE switches can supply power to PDs within seconds after they are powered on. This is different from common switches that generally take 1 to 3 minutes to start to supply power to PDs. When a PoE switch reboots due to a power failure, the PoE switch continues to supply power to the PDs immediately after being powered on without waiting until it finishes reboot. This greatly shortens the power failure time of PDs.

Intelligent Upgrade

- Switches support the intelligent upgrade feature. Specifically, switches obtain the version upgrade path and download the newest version for upgrade from the Huawei Online Upgrade Platform (HOUP). The entire upgrade process is highly automated and achieves one-click upgrade. In addition, preloading the version is supported, which greatly shortens the upgrade time and service interruption time.
- The intelligent upgrade feature greatly simplifies device upgrade operations and makes it possible for the customer to upgrade the version independently. This greatly reduces the customer's maintenance costs. In addition, the upgrade policies on the HOUP platform standardize the upgrade operations, which greatly reduces the risk of upgrade failures.

Big Data Security Collaboration

- The CloudEngine S5732-H switches use NetStream to collect campus network data and then report such data to the Huawei HiSec Insight. The purposes of doing so are to detect network security threats, display the security posture across the entire network, and enable automated or manual response to security threats. The HiSec Insight delivers the security policies to the iMaster NCE-Campus. The iMaster NCE-Campus then delivers such policies to switches that will handle security events accordingly. All these ensure campus network security.
- The CloudEngine S5732-H supports Encrypted Communication Analytics(ECA). It uses built-in ECA probes to extract characteristics of encrypted streams based on NetStream sampling and Service Awareness(SA), generates metadata, and reports the metadata to HiSec Insight. The HiSec Insight uses the AI algorithm to train the traffic model and compare characteristics of extracted encrypted traffic to identify malicious traffic. The HiSec Insight displays detection results on the GUI, provides threat handling suggestions, and automatically isolates threats with the iMaster NCE-Campus to ensure campus network security.
- The CloudEngine S5732-H supports deception. It functions as a sensor to detect threats such as IP address scanning and port scanning on a network and lures threat traffic to the honeypot for further checks. The honeypot performs in-depth interaction with the initiator of the threat traffic, records various application-layer attack methods of the initiator, and reports security logs to the HiSec Insight. The HiSec Insight analyzes security logs. If the HiSec Insight determines that the suspicious traffic is an attack, it generates an alarm and provides handling suggestions. After the administrator confirms the alarm, the HiSec Insight delivers a policy to the iMaster NCE-Campus. The iMaster NCE-Campus delivers the policy to the switch for security event processing, ensuring campus network security.

Cloud Management

• The Huawei cloud management platform allows users to configure, monitor, and inspect switches on the cloud, reducing on-site deployment and O&M manpower costs and decreasing network OPEX. Huawei switches support both cloud

management and on-premise management modes. These two management modes can be flexibly switched as required to achieve smooth evolution while maximizing return on investment (ROI).

Open Programmability System(OPS)

• Open Programmability System(OPS) is an open programmable system based on the Python language. IT administrators can program the O&M functions of a switch through Python scripts to quickly innovate functions and implement intelligent O&M.

Licensing

IDN One Software

CloudEngine S5732-H supports both the traditional feature-based licensing mode and the latest Huawei IDN One Software (N1 mode for short) licensing mode. The N1 mode is ideal for deploying Huawei CloudCampus Solution in the on-premises scenario, as it greatly enhances the customer experiences in purchasing and upgrading software services with simplicity.

Software Package Features in N1 Mode

Switch Functions	N1 Basic Software	N1 Foundation Software Package	N1 Advanced Software Package
Basic network functions: Layer 2 functions, IPv4, IPv6, MPLS, SVF, and others Note: For details, see the Service Features	٨	V	V
Basic network automation based on the iMaster NCE-Campus:	×	V	1
 Basic automation: Plug-and-play, SSID, and AP group management 			
Basic monitoring: Application visualization			
 NE management: Image and topology management and discovery 			
 WLAN enhancement: Roaming and optimization for up to 128 APs 			
User access authentication			
Advanced network automation and intelligent O&M: VXLAN, free mobility, and CampusInsight basic functions	×	×	V

RTU license

CloudEngine S5732-H series Multi-GE switches use the innovative RTU license design. The RTU license is used to flexibly manage and control downlink Multi-GE ports (every 12 ports in a group). The switches can be configured and upgraded on demand, when working with Wi-Fi 6 APs, aggregation switches, and core switches, they can quickly build a flexible campus network to meet actual service requirements, enable customers' networks and services to grow together, and avoid excessive investment.

RTU license

RTU license decription	CloudEngine S5732- H24UM2CC	CloudEngine S5732- H48UM2CC
1G to 2.5G Electronic RTU License, 12-port	√	√
1G to 5G Electronic RTU License, 12-port	√	1
1G to 10G Electronic RTU License, 12-port	√	V

RTU license decription	CloudEngine S5732- H24UM2CC	CloudEngine S5732- H48UM2CC
2.5G to 5G Electronic RTU License, 12-port	√	√
2.5G to 10G Electronic RTU License, 12-port	1	√
5G to 10G Electronic RTU License, 12-port	√	V

Product Specifications

Item	CloudEngine S5732-H24UM2CC	CloudEngine S5732-H48UM2CC (02353SJT-015/02353SJT-
	(02353SJY-015/02353SJY- 016/02353SJY-019)	016/02353SJT-018/02353SJT-019)
Fixed port	24×100M/1000M/2.5G/5G/10GBase-T Ethernet ports, 4 x 10/25GE SFP28 + 2 x 40/100GE QSFP28	48×100M/1000M/2.5G/5G/10GBase-T Ethernet ports, 4 x 10/25GE SFP28 + 2 x 40/100GE
	ports	QSFP28 ports
Extended slot	One extended slot, support 8 x 25GE SFP28, 8 QSFP28 cards*	3 x 10GE SFP+,2 x 40GE QSFP+, 2 x 100GE
Dimensions (H x W x D)	43.6 mm x 442 mm x 420 mm	43.6 mm x 442 mm x 420 mm
Chassis height	1U	1U
Chassis weight (full configuration weight)	8.88kg	9.53kg
Power supply type	600 W PoE AC (pluggable)	600 W PoE AC (pluggable)
	1000 W PoE AC (pluggable)	1000 W PoE AC (pluggable)
	1000 W PoE DC (pluggable)	1000 W PoE DC (pluggable)
Rated voltage range	 AC input (600 W/1000 W PoE AC): 100 V AC to 130 V AC, 200 V AC to 240 V AC, 50/60 Hz 	 AC input (600 W/1000 W PoE AC): 100 V AC to 130 V AC, 200 V AC to 240 V AC, 50/60 Hz
	High-Voltage DC input: 240 V DC	High-Voltage DC input: 240 V DC
	 DC input (1000 W PoE DC): -48 VDC to - 60 V DC 	• DC input (1000 W PoE DC): -48 VDC to -60 V DC
Maximum voltage range	 AC input(600 W/1000 W PoE AC): 90 V AC to 290 V AC, 45 Hz to 65 Hz 	 AC input(600 W/1000 W PoE AC): 90 V AC to 290 V AC, 45 Hz to 65 Hz
	 High-Voltage DC input: 190 V DC to 290 V DC 	High-Voltage DC input: 190 V DC to 290 V DC
	 DC input(1000 W PoE DC): -38.4 V DC to -72 V DC 	 DC input(1000 W PoE DC): -38.4 V DC to -72 V DC
Maximum power	285 W (without PD&Card)	347 W (without PD&Card);
consumption	1933 W (with PD, PD power consumption of 1440 W)	2043 W (with PD, PD power consumption of 1571 W)
Noise	 Under normal temperature (sound power): 51.2dB(A) 	Under normal temperature (sound power): 51.2dB(A)
	 Under high temperature (sound power): 63.4dB(A) 	 Under high temperature (sound power): 63.4dB(A)
	 Under normal temperature (sound pressure): 37.52dB(A) 	 Under normal temperature (sound pressure): 37.52dB(A)

Item	CloudEngine S5732-H24UM2CC (02353SJY-015/02353SJY- 016/02353SJY-019)	CloudEngine S5732-H48UM2CC (02353SJT-015/02353SJT- 016/02353SJT-018/02353SJT-019)
Operating temperature	 0-1800 m altitude: 0°C to 45°C 1800-5000 m altitude: The operating temperature reduces by 1°C every time the altitude increases by 220 m. 	 0-1800 m altitude: 0°C to 45°C 1800-5000 m altitude: The operating temperature reduces by 1°C every time the altitude increases by 220 m.
Storage temperature	-40°C∼70°C	-40°C∼70°C
Relative humidity	5% to 95% (non-condensing)	5% to 95% (non-condensing)
Surge protection specification (power port)	 AC power port: ±6 kV in differential mode, ±6 kV in common mode DC power port: ±2 kV in differential mode, ±4 kV in common mode 	 AC power port: ±6 kV in differential mode, ±6 kV in common mode DC power port: ±2 kV in differential mode, ±4 kV in common mode
Heat dissipation	Air cooling heat dissipation, intelligent speed adjustment, and pluggable fans	Air cooling heat dissipation, intelligent speed adjustment, and pluggable fans

Item	CloudEngine S5732-H24UM2CC (02353SJY-020/02353SJY- 021/02353SJY-024)	CloudEngine S5732-H48UM2CC (02353SJT-020/02353SJT- 021/02353SJT-023/02353SJT-024)
Fixed port	24×100M/1000M/2.5G/5G/10GBase-T Ethernet ports, 4 x 10/25GE SFP28 + 2 x 40/100GE QSFP28 ports	48×100M/1000M/2.5G/5G/10GBase-T Ethernet ports, 4 x 10/25GE SFP28 + 2 x 40/100GE QSFP28 ports
Extended slot	One extended slot, support 8 x 25GE SFP28, 8 QSFP28 cards*	3 x 10GE SFP+,2 x 40GE QSFP+, 2 x 100GE
Dimensions (H x W x D)	43.6 mm x 442 mm x 420 mm	43.6 mm x 442 mm x 420 mm
Chassis height	1U	1U
Chassis weight (full configuration weight)	8.88kg	9.53kg
Power supply type	 600 W PoE AC (pluggable) 1000 W PoE AC (pluggable) 1000 W PoE DC (pluggable) 	 600 W PoE AC (pluggable) 1000 W PoE AC (pluggable) 1000 W PoE DC (pluggable)
Rated voltage range	 AC input (600 W/1000 W PoE AC): 100 V AC to 130 V AC, 200 V AC to 240 V AC, 50/60 Hz High-Voltage DC input: 240 V DC DC input (1000 W PoE DC): -48 VDC to -60 V DC 	 AC input (600 W/1000 W PoE AC): 100 V AC to 130 V AC, 200 V AC to 240 V AC, 50/60 Hz High-Voltage DC input: 240 V DC DC input (1000 W PoE DC): -48 VDC to -60 V DC
Maximum voltage range	 AC input(600 W/1000 W PoE AC): 90 V AC to 290 V AC, 45 Hz to 65 Hz High-Voltage DC input: 190 V DC to 290 V DC DC input(1000 W PoE DC): -38.4 V DC to -72 V DC 	 AC input(600 W/1000 W PoE AC): 90 V AC to 290 V AC, 45 Hz to 65 Hz High-Voltage DC input: 190 V DC to 290 V DC DC input(1000 W PoE DC): -38.4 V DC to -72 V DC
Maximum power	241 W (without PD&Card)	297 W (without PD&Card);

Item	CloudEngine S5732-H24UM2CC (02353SJY-020/02353SJY- 021/02353SJY-024)	CloudEngine S5732-H48UM2CC (02353SJT-020/02353SJT- 021/02353SJT-023/02353SJT-024)
consumption	2011 W (with PD, PD power consumption of 1687 W)	2013 W (with PD, PD power consumption of 1632 W)
Noise	 Under normal temperature (sound power): 51.2dB(A) Under high temperature (sound power): 63.4dB(A) Under normal temperature (sound pressure): 37.52dB(A) 	 Under normal temperature (sound power): 51.2dB(A) Under high temperature (sound power): 63.4dB(A) Under normal temperature (sound pressure): 37.52dB(A)
Operating temperature	 0-1800 m altitude: 0°C to 45°C 1800-5000 m altitude: The operating temperature reduces by 1°C every time the altitude increases by 220 m. 	 0-1800 m altitude: 0°C to 45°C 1800-5000 m altitude: The operating temperature reduces by 1°C every time the altitude increases by 220 m.
Storage temperature	-40°C∼70°C	-40°C∼70°C
Relative humidity	5% to 95% (non-condensing)	5% to 95% (non-condensing)
Surge protection specification (power port)	 AC power port: ±6 kV in differential mode, ±6 kV in common mode DC power port: ±2 kV in differential mode, ±4 kV in common mode 	 AC power port: ±6 kV in differential mode, ±6 kV in common mode DC power port: ±2 kV in differential mode, ±4 kV in common mode
Heat dissipation	Air cooling heat dissipation, intelligent speed adjustment, and pluggable fans	Air cooling heat dissipation, intelligent speed adjustment, and pluggable fans

^{*}Note: The 8*10GE SFP+ subcard works as 8*10GE SFP+ by default, and can be changed to 2*25GE SFP28 as required.

Service Features

Except for special instructions, the following features are supported by CloudEngine S5732-H with N1 basic software.

Feature	Description
MAC address	IEEE 802.1d standards compliance
table	128K MAC address entries
	MAC address learning and aging
	Static, dynamic, and blackhole MAC address entries
	Packet filtering based on source MAC addresses
VLAN	4094 VLANs
	Guest VLAN and voice VLAN
	GVRP
	MUX VLAN
	VLAN assignment based on MAC addresses, protocols, IP subnets, policies, and ports
	VLAN mapping
Wireless service	AP access control, AP domain management, and AP configuration template management

Feature	Description
	Radio management, unified static configuration, and dynamic centralized management
	WLAN basic services, QoS, security, and user management
	CAPWAP, tag/terminal location, and spectrum analysis
Ethernet loop	RRPP ring topology and RRPP multi-instance
protection	Smart Link tree topology and Smart Link multi-instance, providing millisecond-level protection switching
	SEP
	ERPS(G.8032)
	BFD for OSPF, BFD for IS-IS, BFD for VRRP, and BFD for PIM
	STP(IEEE 802.1d), RSTP(IEEE 802.1w), and MSTP(IEEE 802.1s)
	BPDU protection, root protection, and loop protection
MPLS	MPLS L3VPN
	MPLS L2VPN(VPWS/VPLS)
	MPLS-TE
	MPLS QoS
IP routing	Static routes, RIP v1/2, RIPng, OSPF, OSPFv3, IS-IS, IS-ISv6, BGP, BGP4+, ECMP, routing policy
	Up to 192K FIBv4 entries
	Up to 80K FIBv6 entries
Interoperability	VLAN-Based Spanning Tree(VBST), working with PVST, PVST+, and RPVST
	Link-type Negotiation Protocol(LNP), similar to DTP
	VLAN Central Management Protocol(VCMP), similar to VTP
IPv6 features	Up to 80K ND entries
	PMTU
	IPv6 Ping, IPv6 Tracert, and IPv6 Telnet
	ACLs based on source IPv6 addresses, destination IPv6 addresses, Layer 4 ports, or protocol types
	Multicast Listener Discovery snooping(MLDv1/v2)
	IPv6 addresses configured for sub-interfaces, VRRP6, DHCPv6, and L3VPN
Multicast	IGMP v1/v2/v3 snooping and IGMP fast leave
	Multicast forwarding in a VLAN and multicast replication between VLANs
	Multicast load balancing among member ports of a trunk
	Controllable multicast
	Port-based multicast traffic statistics
	IGMP v1/v2/v3, PIM-SM, PIM-DM, and PIM-SSM
	MSDP
	MVPN

Feature	Description
QoS/ACL	Rate limiting in the inbound and outbound directions of a port
	Packet redirection
	Port-based traffic policing and two-rate three-color CAR
	Eight queues per port
	DRR, SP and DRR+SP queue scheduling algorithms
	WRED
	Re-marking of the 802.1p and DSCP fields of packets
	Packet filtering at Layer 2 to Layer 4, filtering out invalid frames based on the source MAC address, destination MAC address, source IP address, destination IP address, TCP/UDP port number, protocol type, and VLAN ID
	Queue-based rate limiting and shaping on ports
Security	Hierarchical user management and password protection
	DoS attack defense, ARP attack defense, and ICMP attack defense
	Binding of the IP address, MAC address, port number, and VLAN ID
	Port isolation, port security, and sticky MAC
	MAC Forced Forwarding(MFF)
	Blackhole MAC address entries
	Limit on the number of learned MAC addresses
	IEEE 802.1x authentication and limit on the number of users on a port
	AAA authentication, RADIUS authentication, and HWTACACS authentication
	NAC
	SSH V2.0
	нттрѕ
	CPU protection
	Blacklist and whitelist
	Attack source tracing and punishment for IPv6 packets such as ND, DHCPv6, and MLD packets
	Secure Boot
	MACSec-256
	IPSec
	ECA
	Deception
Reliability	LACP
	E-trunk
	Ethernet OAM(IEEE 802.3ah and IEEE 802.1ag)
	ITU-Y.1731

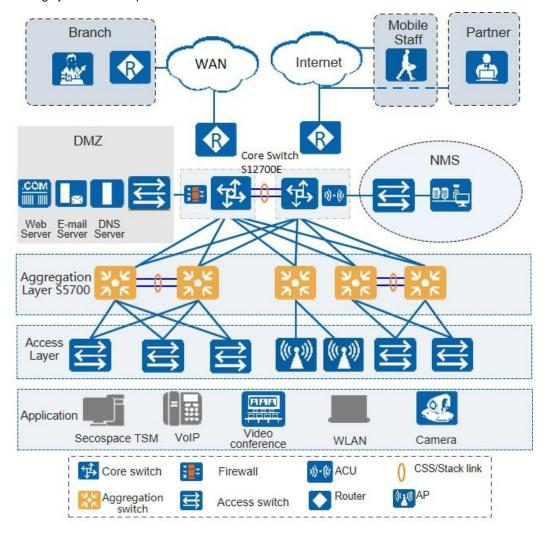
Feature	Description
	DLDP
	LLDP
	BFD for BGP, BFD for IS-IS, BFD for OSPF, BFD for static route
VXLAN*	VXLAN L2 and L3 gateways
	Centralized and distributed gateway
	BGP-EVPN
	Configured through the NETCONF protocol
Super Virtual Fabric(SVF)	Working as an SVF Parent to vertically virtualize downlink switches and APs as one device for management.
	A two-layer client architecture is supported.
	IGMP snooping can be enabled on access switches (ASs) and the maximum number of access users on a port can be configured.
	ASs can be independently configured. Services that are not supported by templates can be configured on the parent.
	Third-party devices are allowed between SVF parent and clients.
iPCA	Directly coloring service packets to collect real-time statistics on the number of lost packets and packet loss ratio
	Collection of statistics on the number of lost packets and packet loss ratio at network and device levels
TWAMP	Two-way IP link performance measurement
	Measurement on two-way packet delay, one-way packet loss rate, and one-way packet jitter
Management	iStack, with up to 9 member switches in a stack
and maintenance	SNMP v1/v2c/v3
	RMON
	Smart Application Control (SAC)
	Web-based NMS
	System logs and alarms of different levels
	GVRP
	MUX VLAN
	IEEE 802.3az Automatic power adjustment on Ethernet interfaces
	NetStream
	Intelligent O&M

^{*}CloudEngine S5732-H series switches require the VXLAN license or N1 advanced software package to support the VXLAN feature.

Networking and Applications

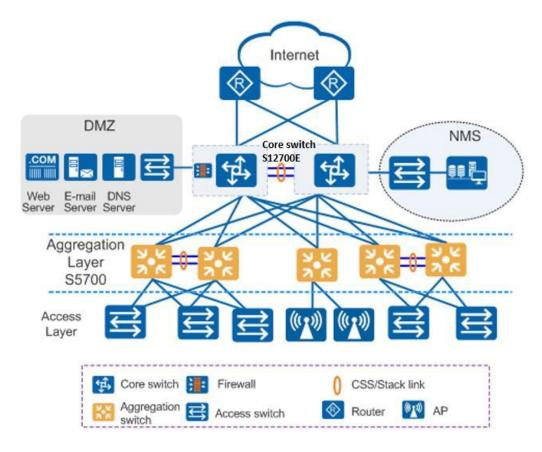
Large-Scale Enterprise Campus Network

CloudEngine S5732-H series switches can be deployed at the access layer of a campus network to build a high-performance and highly reliable enterprise network.



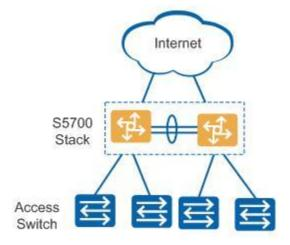
Small- or Medium-scale Enterprise Campus Network

CloudEngine S5732-H series switches can be deployed at the aggregation layer of a campus network to build a high-performance, multi-service, and highly reliable enterprise network.



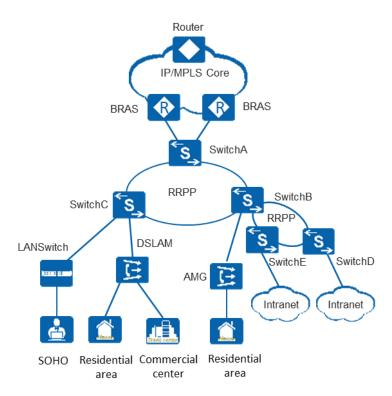
Small-scale Enterprise Campus Network

With powerful aggregation and routing capabilities of CloudEngine S5732-H series switches make them suitable for use as core switches in a small-scale enterprise network. Two or more S5732-H switches use iStack technology to ensure high reliability. They provide a variety of access control policies to achieve centralized management and simplify configuration.



Application on a MAN

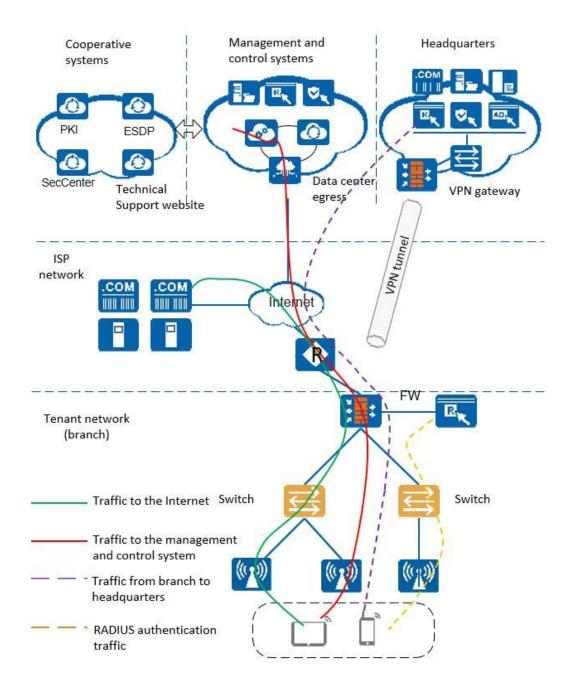
CloudEngine S5732-H series switches can be deployed at the access layer of a MAN(Metropolitan Area Network) to build a high-performance, multi-service, and highly reliable ISP MAN network.



Application in Public Cloud

CloudCampus Solution is a network solution suite based on Huawei public cloud. CloudEngine S5732-H series switches can be located at the access layer.

The switches are plug-and-play. They go online automatically after being powered on and connected with network cables, without the need for complex configurations. The switches can connect to the management and control system (iMaster NCE-Campus for switches running V200R019C10 and later versions), and use bidirectional certificate authentication to ensure management channel security. The switches provide the NETCONF and YANG interfaces, through which the management and control system delivers configurations to them. In addition, remote maintenance and fault diagnosis can be performed on the management and control system.



Ordering Information

The following table lists ordering information of the CloudEngine S5732-H series switches.

Model	Product Description
CloudEngine S5732- H24UM2CC	S5732-H24UM2CC Base(24*100M/1G Ethernet ports, Optional RTU upgrade to 2.5/5/10G, 4*25GE SFP28 + 2*100GE QSFP28 ports, 1*expansion slot, PoE++, without power module)
CloudEngine S5732- H24UM2CC	S5732-H24UM2CC 2.5&10G Bundle(12*100M/1G/2.5G Ethernet ports, 12*100M/1G/2.5G/5G/10G Ethernet ports, Optional RTU upgrade to 5/10G, 4*25GE SFP28 + 2*100GE QSFP28 ports, 1*expansion slot, PoE++, 1*1000W AC power)
CloudEngine S5732- H24UM2CC	S5732-H24UM2CC 10G Bundle(48*100M/1G/2.5G/5G/10G Ethernet ports, 4*25GE SFP28 + 2*100GE QSFP28 ports, 1*expansion slot, PoE++, 1*1000W AC power)
CloudEngine S5732- H48UM2CC	S5732-H48UM2CC Base(48*100M/1G Ethernet ports,Optional RTU upgrade to 2.5/5/10G, 4*25GE SFP28 + 2*100GE QSFP28 ports, 1*expansion slot, PoE++, without power module)
CloudEngine S5732-	S5732-H48UM2CC 2.5&10G Bundle(36*100M/1G/2.5G Ethernet ports,

Model	Product Description
H48UM2CC	12*100M/1G/2.5G/5G/10G Ethernet ports, Optional RTU upgrade to 5/10G, 4*25GE SFP28 + 2*100GE QSFP28 ports, 1*expansion slot, PoE++, 1*1000W AC power)
CloudEngine S5732- H48UM2CC	S5732-H48UM2CC 5G Bundle(48*100M/1G/2.5G/5G Ethernet ports, Optional RTU upgrade to 10G, 4*25GE SFP28 + 2*100GE QSFP28 ports, 1*expansion slot, PoE++, 1*1000W AC power)
CloudEngine S5732- H48UM2CC	S5732-H48UM2CC 10G Bundle(48*100M/1G/2.5G/5G/10G Ethernet ports, 4*25GE SFP28 + 2*100GE QSFP28 ports, 1*expansion slot, PoE++, 1*1000W AC power)
S7X08000	8-port 10GE SFP+ interface card
S7Y08000	8-port 25GE/10GE/GE SFP28 interface card
S7Q02001	2-port 40GE QSFP+ interface card
S7C02000	2-port 100GE QSFP28 interface card
PAC600S56-CB	600 W AC Power Module
PAC1000S56-DB	1000 W AC PoE power module
PAC1000S56-CB	1000 W AC PoE power module
PDC1000S56-CB	1000 W DC PoE power module
FAN-031A-B	Fan module
L-1GUPG2.5G-S57H	S57-H series, 1G to 2.5G Electronic RTU License, 12-port
L-1GUPG5G-S57H	S57-H series, 1G to 5G Electronic RTU License, 12-port
L-1GUPG10G-S57H	S57-H series, 1G to 10G Electronic RTU License, 12-port
L-2.5GUPG5G-S57H	S57-H series, 2.5G to 5G Electronic RTU License, 12-port
L-2.5GUPG10G-S57H	S57-H series, 2.5G to 10G Electronic RTU License, 12-port
L-5GUPG10G-S57H	S57-H series, 5G to 10G Electronic RTU License, 12-port
L-1AP-S57	S57 Series, Wireless Access Controller AP Resource License-1AP
L-VxLAN-S57	S57 Series, VxLAN License, Per Device
N1-S57H-M-Lic	S57XX-H Series Basic SW,Per Device
N1-S57H-M-SnS1Y	S57XX-H Series Basic SW,SnS,Per Device,1Year
N1-S57H-F-Lic	N1-CloudCampus,Foundation,S57XX-H Series,Per Device
N1-S57H-F-SnS1Y	N1-CloudCampus,Foundation,S57XX-H Series,SnS,Per Device,1Year
N1-S57H-A-Lic	N1-CloudCampus,Advanced,S57XX-H Series,Per Device
N1-S57H-A-SnS1Y	N1-CloudCampus,Advanced,S57XX-H Series,SnS,Per Device,1Year
N1-S57H-FToA-Lic	N1-Upgrade-Foundation to Advanced,S57XX-H,Per Device
N1-S57H-FToA-SnS1Y	N1-Upgrade-Foundation to Advanced,S57XX-H,SnS,Per Device,1Year

More Information

For more information about Huawei Campus Switches, visit http://e.huawei.com or contact us in the following ways:

- Global service hotline: http://e.huawei.com/en/service-hotline
- Logging in to the Huawei Enterprise technical support website: http://support.huawei.com/enterprise/

Sending an email to the customer service mailbox: support_e@huawei.com

Copyright © Huawei Technologies Co., Ltd. 2022. All rights reserved.

No part of this document may be reproduced or transmitted in any form or by any means without prior written consent of Huawei Technologies Co., Ltd.

Trademarks and Permissions

₩ HUAWEI and other Huawei trademarks are trademarks of Huawei Technologies Co., Ltd.

All other trademarks and trade names mentioned in this document are the property of their respective holders.

Notice

The purchased products, services and features are stipulated by the contract made between Huawei and the customer. All or part of the products, services and features described in this document may not be within the purchase scope or the usage scope. Unless otherwise specified in the contract, all statements, information, and recommendations in this document are provided "AS IS" without warranties, guarantees or representations of any kind, either express or implied.

The information in this document is subject to change without notice. Every effort has been made in the preparation of this document to ensure accuracy of the contents, but all statements, information, and recommendations in this document do not constitute a warranty of any kind, express or implied.

Huawei Technologies Co., Ltd.

Address:Huawei Industrial Base Bantian, Longgang Shenzhen 518129 People's Republic of China

Website:e.huawei.com

Copyright © Huawei Technologies Co., Ltd. 2024. All rights reserved.

No part of this document may be reproduced or transmitted in any form or by any means without prior written consent of Huawei Technologies Co., Ltd.

Trademarks and Permissions

WHUAWEI and other Huawei trademarks are trademarks of Huawei Technologies Co., Ltd.

All other trademarks and trade names mentioned in this document are the property of their respective holders.

Notice

The purchased products, services and features are stipulated by the contract made between Huawei and the customer. All or part of the products, services and features described in this document may not be within the purchase scope or the usage scope. Unless otherwise specified in the contract, all statements, information, and recommendations in this document are provided "AS IS" without warranties, guarantees or representations of any kind, either express or implied.

The information in this document is subject to change without notice. Every effort has been made in the preparation of this document to ensure accuracy of the contents, but all statements, information, and recommendations in this document do not constitute a warranty of any kind, express or implied.

Huawei Technologies Co., Ltd.

Address:Huawei Industrial Base Bantian, Longgang Shenzhen 518129 People's Republic of China

Website:e.huawei.com